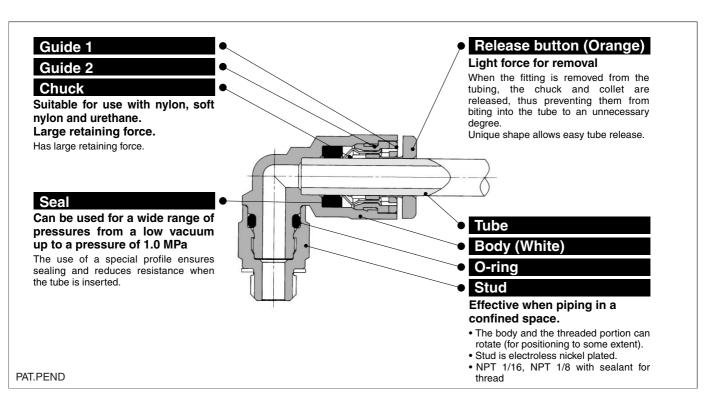
Miniature One-touch Fittings Inch-size One-touch Mini

Series KJ

Applicable Tubing: ø1/8", ø5/32", ø1/4"

Connection Thread: 10-32 UNF, NPT 1/16, NPT 1/8



Optimum piping in less space with 20% reduction of the outside

Thread seal is standard.

Copper-free specifications (Electroless nickel plated)

Possible to use from vacuum –100 kPa



Applicable Tubing

Tubing material	Nylon, Soft nylon, Polyurethane
Tubing O.D.	ø½, ø5/32,ø½

Specifications

Fluid		Air/Water Note)				
Maximum operating pre	ssure	1.0 MPa				
Operating vacuum pres	sure	–100 kPa				
Proof pressure		3.0 MPa				
Ambient and fluid temp	erature	-5 to 60°C (Water: 0 to 40°C) (No freezing)				
Thread	Mounting section	ANSI/ASMEB1.20.1-1983 (NTP thread) JIS B 0212 2A, Class 2B (UNF thread)				
	Nut section	JIS B 0212 2A, Class 2B (UNF thread)				
Thread seal (Standard)		With thread seal				
Copper-free (Standard)		Brass parts are all electroless nickel plated.				
Note) Applicable for d	eneral industrial wate	er Please consult with SMC if using for other kinds				

Note) Applicable for general industrial water. Please consult with SMC if using for other kinds of fluid.

Also, the surge pressure must be under the maximum operating pressure.

Principal Parts Material

i illiaipai i ai to illatoriai	
Body	Stainless steel 303, C3604BD, PBT
Stud	C3604BD (Thread portion)
Chuck, Guide 2	Stainless steel 304
Release button, Guide 1	POM
Seal, O-ring	NBR
Gasket	Stainless steel 304, NBR

K□

 $\mathsf{M}\square$

 $H\square$

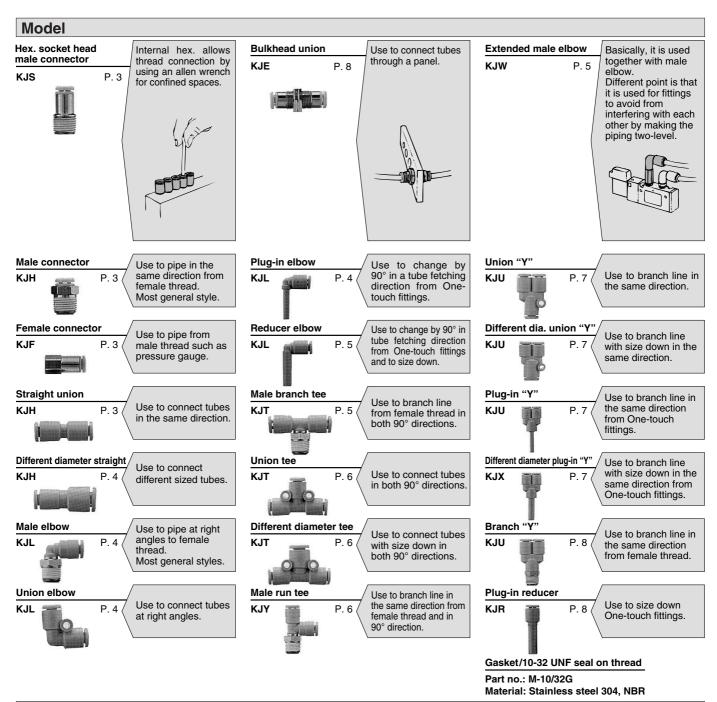
 $\mathsf{D}\square$

MS

 $\mathsf{T}\Box$

VMG

Series KJ



A Precautions

Be sure to read before handling. Refer to pages 15-18-3 to 15-18-4 for Safety Instructions and Common Precautions on the products mentioned in this catalog, and refer to pages 15-1-10 to 15-1-11 for Precautions on every series.

Interchangeability of Series KJ and KQ

Caution

- **1.** Do not use the plug-in KQ Series with the KJ Series, it will not hold.
- **2.** For combinations other than the plug-in KQs, they are interchangeable.

Installation and Removal of One-touch Mini Fittings

⚠ Caution

Installing of tube

- 1. Cut the tube perpendicularly, using caution not to damage its surface. (Use tube cutter "TK-1", "TK-2" or "TK-3". Do not cut the tube with cutting pliers, nippers, scissors, etc.)
- **2.** Grasp the tube, then slowly push it until it comes to a stop.
- **3.** Then, pull it back gently to make sure that it does not come out.

Removing of tube

(Use one hand for removal.)

- **1.** Hold the release button with the thumb ↓ and forefinger.
- 2. Grasp the tube with the remaining three fingers and palm.
- 3. Then, pull out the tube with three fingers and palm while pushing in the release button with the thumb and the forefinger.
- **4.** To reuse the released tube, cut off the damaged portion of the tube.



Series **KJ**

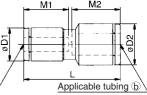
Different Diameter Straight: KJH



Applicable tubing O.D. (inch)		Model	Note) Ø D1	Note) Ø D2	L	M1	M2	Max. port	Weight (g)
(a)	Ð							size	(9)
1/8	5/32	KJH01-03	8.4	9.3	26.3	12.7	12.7	2.5	1.6
1/8	1/4	KJH01-07	0.4	12	27.2	12.7	13.6	2.5	2.1
5/32	74	KJH03-07	9.3	12	27.2	12.7	13.6	3	2.3



Applicable tubing (a)



Note) øD1, øD2: Max. diameter

Male Elbow: KJL



thread (T) UNF NPT	Model	H (Width across flats)	øD	L1	L2	A	М	Min. port size	Weight (g)
10-32 UNF	KJL01-32	7	8.4	15.3	13.2	14.3		2.3	2.5
1/16	KJL01-33S	9.5			16.4	16.6 *		2.5	5.9
1/8	KJL01-34S	11.11			15.4	15.6 *			6.7
10-32 UNF	KJL03-32	7	9.3	15.6	13.7	15.3		2.3	2.7
1/16	KJL03-33S	9.5			16.9			2.5	4.5
1/8	KJL03-34S	11.11			15.9	16.6 *		2.5	6.8
10-32 UNF	KJL07-32	7	12	16.1	15.1	18		2.3	3.2
1/16	KJL07-33S	9.5		10.1	18.3	20.3 *		2.5	5.3
1/8	KJL07-34S	11.11		17.8	17.3	19.3 *		4.6	6.4
	(T) UNF NPT 10-32 UNF 1/16 1/8 10-32 UNF 1/16 1/8 10-32 UNF 1/16	thread (T) UNF NPT 10-32 UNF KJL01-32	thread (T)	thread (T)					

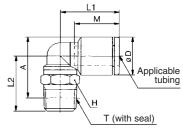
Applicable <NPT>

<10-32 UNF>





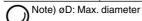
* Reference dimensions after NPT thread installation. Note) øD: Max. diameter

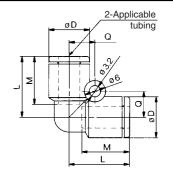


Union Elbow: KJL



Applicable tubing O.D. (inch)	Model	Note) Ø D	L	Q	M	Min. port size	Weight (g)
1/8	KJL01-00	8.4	15	5.8	12.7	2.5	1.6
5/32	KJL03-00	9.3	15.8	6.3	12.7	3	2
1/4	KJL07-00	12	17.4	7.6	13.6	4.6	3.3





Plug-in Elbow: KJL



Applicable tubing O.D. (inch)	Applicable fitting size ød (inch)	Model	øD1	øD2	L1	L2	A	М	Min. port size	Weight (g)
1/8	1/8	KJL01-99	8.4	6	14.5	23.8	15.3	12.7	2.2	1
5/32	5/32	KJL03-99	9.3	6	15.6	24.7	16.7	12.7	2.5	1.2
1/4	1/4	KJL07-99	12	7.6	16.7	27	19.4	13.6	4.6	2.1

Note) øD1: Max. diameter

